Shyamlal Pandviya Govt. P.G. College Morar



Criteria: 6

Internal Quality Assurance System

6.5.2

Action taken report based on feedback analysis



Phone No. : 0751-2368320

Email : <u>slpmorar@gmail.com</u>

Website : <u>https://www.slpcollege.org</u>

College Code : 0301

NAAC Accredited B+

AISHE Code : C34967

INDEX

S.No.	Class	Page
1	Certificate	1
2	Action Taken Report on students Feedback 2022-23	2-9
3	Action Taken Report on Teachers Feedback 2022-23	10-13
4	Action Taken Report on Parents Feedback 2022-23	14-16
5	Action Taken Report on Alumni Feedback 2022-23	17-18
6	Action Taken Report on students Feedback 2021-22	19
7	Action Taken Report on students Feedback 2020-21	20-29
8	Action Taken Report on students Feedback 2019-20	30
9	Action Taken Report on students Feedback 2018-19	31







Internal Quality Assessment Cell

CERTIFICATE

This is to certify that IQAC of the college has collected the feedback forms from the students, Teachers, Parents and Alumni of the institution. The collected data has been analysed and thereafter the yearly action taken reports (2018-19 to 2022-23)have been submitted to the Principal for necessary improvement.

Dr. Sadhna Shrivastava IQAC Co-Ordinator Dr. Sadhna Shrivastav Govt. P.G. College Morar, Gwalior

In charge IQAC

SLP Govt P G College, Morar, Gwalior

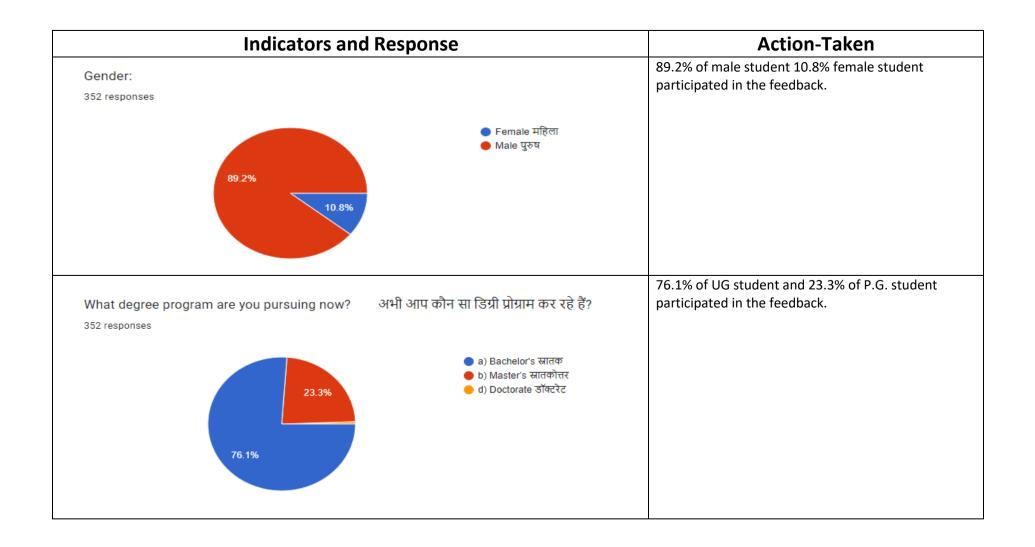


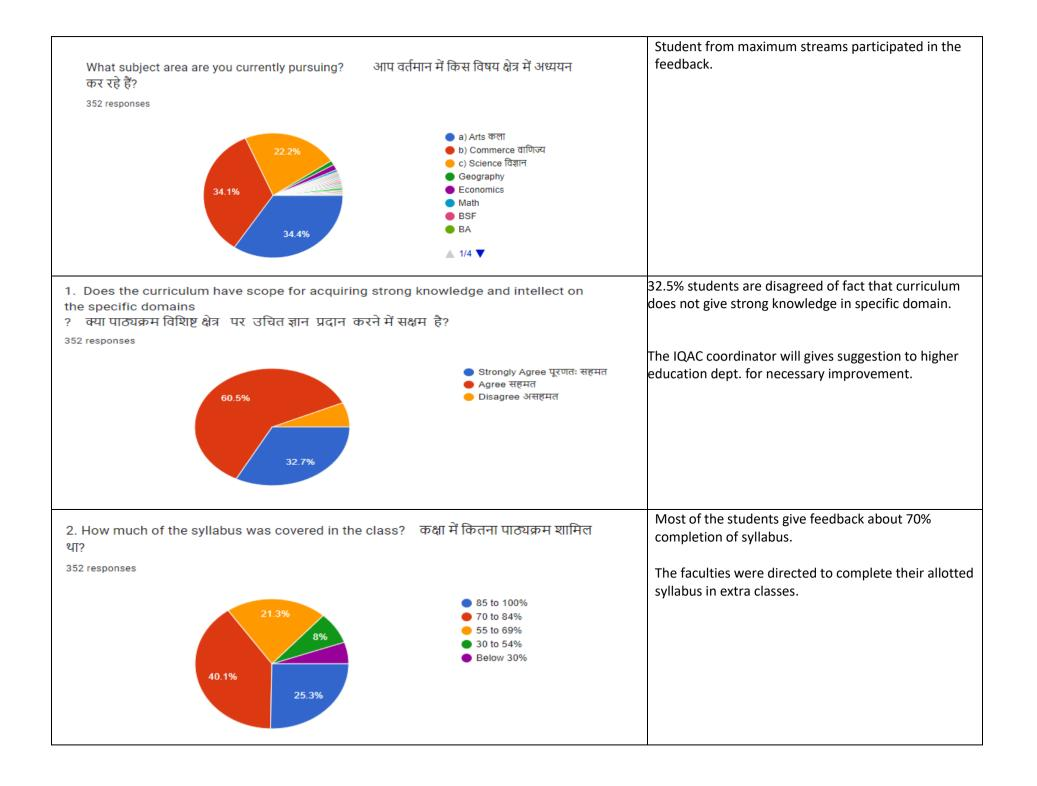
S. L. P. Govt. P. G. College, Morar, Gwalior (M.P.)

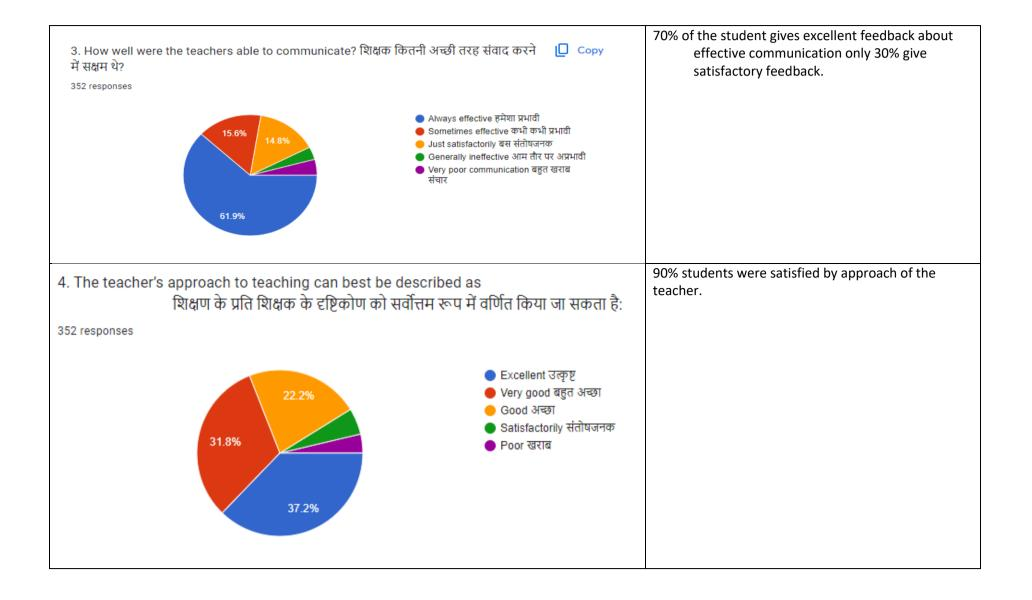
STUDENTS' FEEDBACK AND ACTION TAKEN REPORT : 2022-23

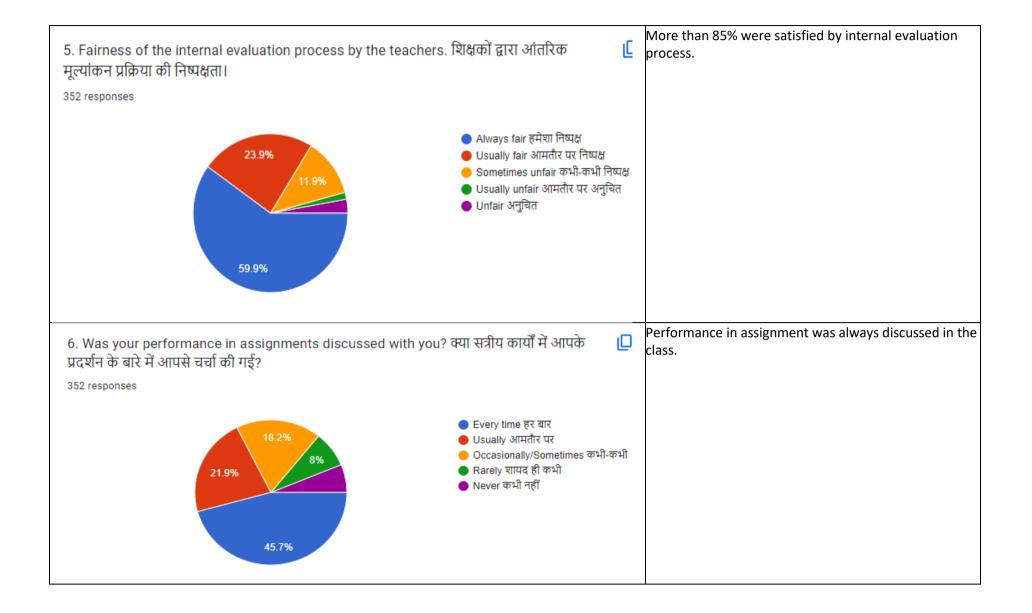
The following gives a detailed report of the issue as received by the students and the action taken for those issues by the institution during 2022-23.

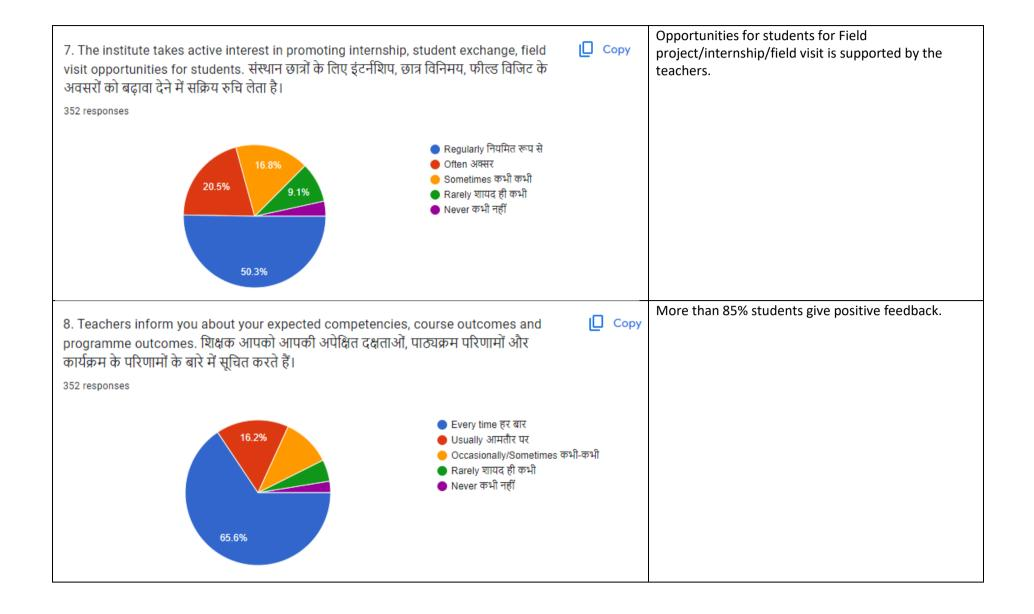
Based on the feedback and the action taken are illustrated in the following table:



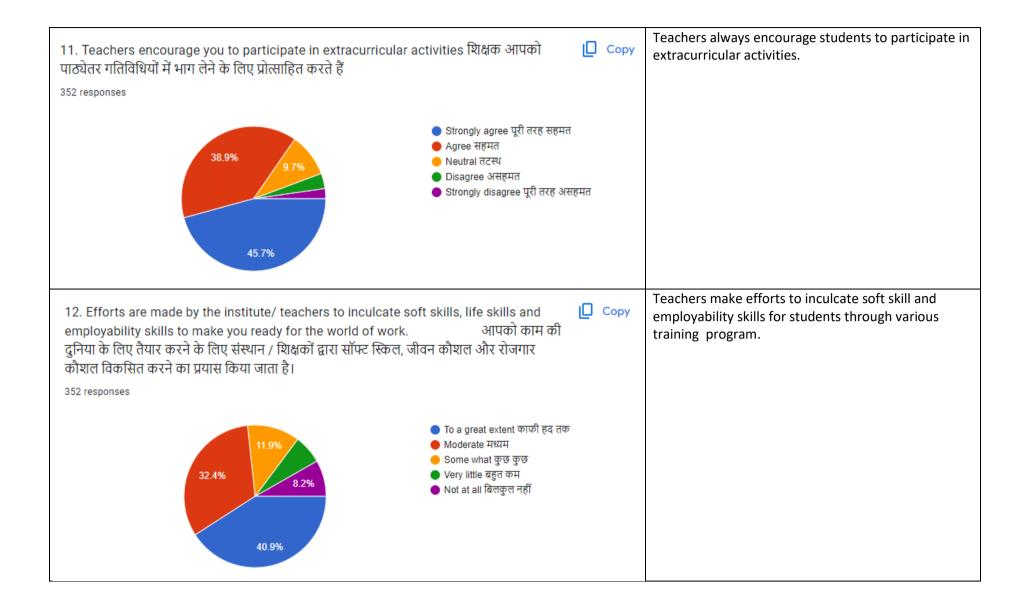


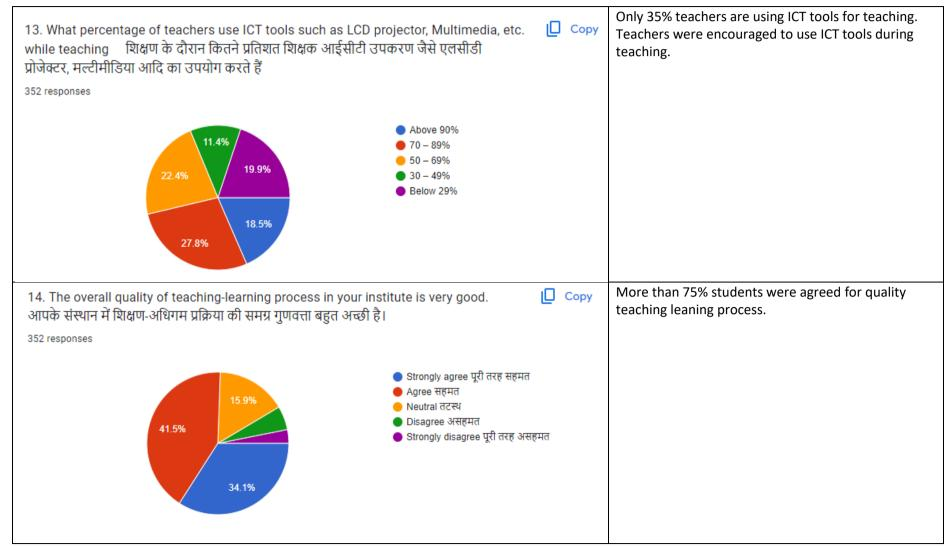






9. The teachers illustrate the concepts through examples ar अवधारणाओं को उदाहरणों और अनुप्रयोगों के माध्यम से स्पष्ट करते हैं। ^{352 responses}		More than 85% students give excellent feedback.
Usually आमतौर पर 77 (21.9%) 58.8%	 Every time हर बार Usually आमतौर पर Occasionally/Sometimes कभी-कभी Rarely शायद ही कभी Never कभी नहीं 	
10. Teachers are able to identify your weaknesses and help you them.शिक्षक आपकी कमजोरियों को पहचानने और उन्हें दूर करने में आपल 352 responses		Teachers are able to identify the weakness of students and help them to overcome.
352 Tesponses	● Every time हर बार	
22.4%	 Usually आमतौर पर Occasionally/Sometimes कभी-कभी Rarely शायद ही कभी Never कभी नहीं 	





Note – IQAC coordinator submitted the report to the principal for necessary action and guidance to faculties for updating.

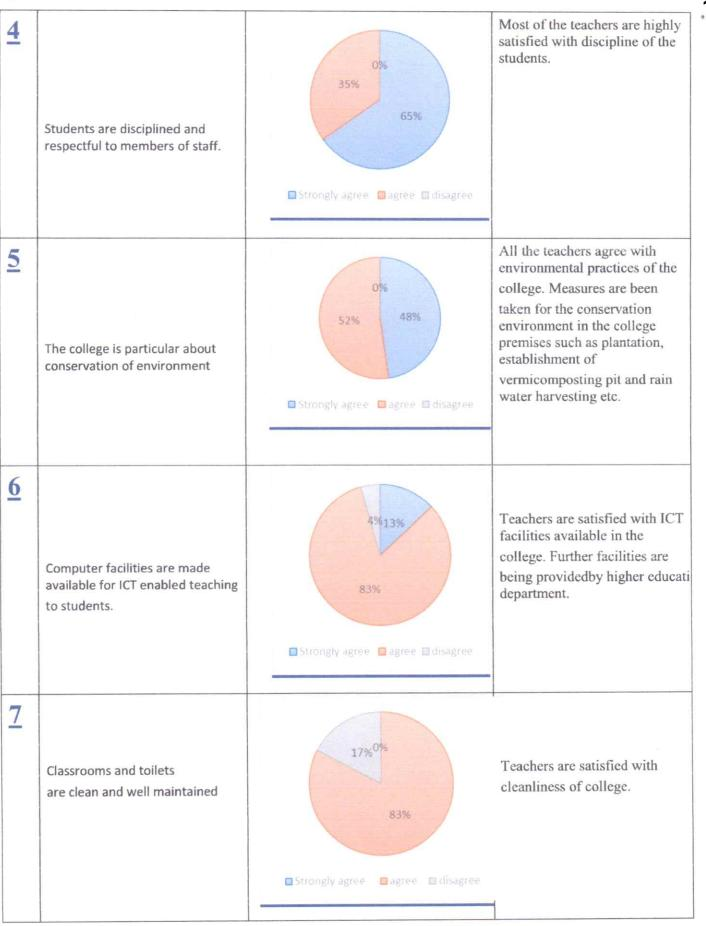
Signature of IQAC Coordinator

Signature of Principal

ShyamlalPandviyaGovt.P.G.College,Morar,Gwalior Analysis and action taken resport of Teachers' feedback 2022-23

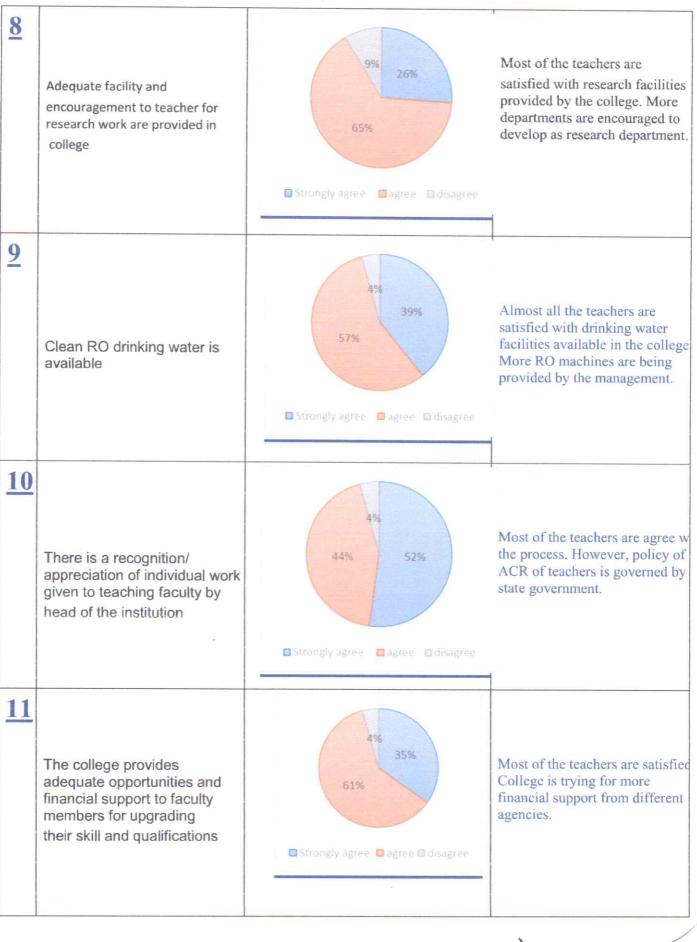
C	Question	D	
<u>S no</u>	Zaronon	Response	Analysis and action taken
1	The vision and mission of the institution are well known to you	22% 0% 78% ■ Strongly agree ■ disagree	Most of the Teachers are aware of the mission and vision of the college.
2	The course contents fulfil the needs of students	0% 52% 48% ■ Strongly agree ■ agree ■ disagree	Most of the teachers are agree with the course contents. Some teachers feel that more employable contents should be added in the courses.
3	Syllabus of your subject is well defined and clear to you and your students.	0% 48% 52% ■ Strongly agree ■ agree ■ disagree	All teachers are satisfied with the syllabus.

Dr. Sadhna Shrivastava IQAC Co-Ordinator S.L.P. Govt. P.G. College Morar, Gwalior



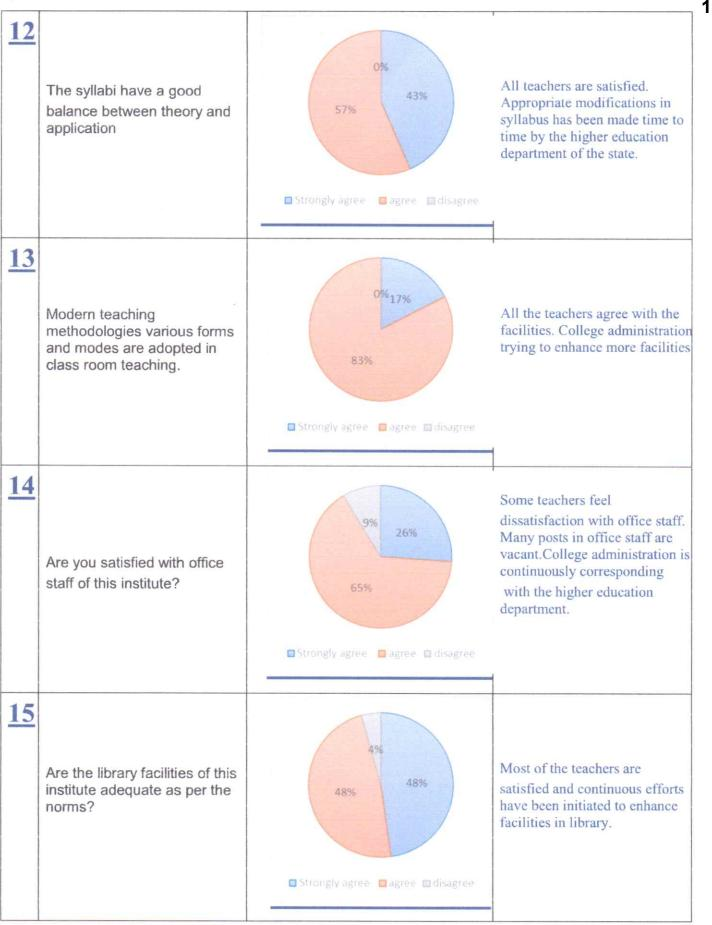
\$

Dr. Sadhna Shrivastava IQAC Co-Ordinator S L P. Govt P.G. College Morar, Gwalior



.

dieg Morar Gwallon





Dr. Sadhna Shrivastava IQAC Co-Ordinator S.L.P. Govt. P.G. College Morar, Gwalior

Pandviya Govt. P.G. College, Morar, Gwalior

Action taken response of parents' feedback 2022-23

S. No.	Feedback Parameter	Responses	Action Taken
1	Teaching Learning Environment	Teaching learning environment 8% ^{2%} 0% Excellent = Very good = Good Average = Poor	Most of the parents are satisfied with the teaching learning environment of the college, although very few who feels it average, we have cleared their doubts about teaching learning process.
2	Level of extracurricular activities	Level of extracurricular activities 9% ^{2%1%} 32% 56% Excellent = Very good = Good Average = Poor	56% parents are fully satisfied and 32% found it very good in extracurricular activities of the college, although we have taken regular suggestions from the parents who feel it average.
3	Level of satisfaction with scholarship and other incentive schemes.	Level of satisfaction with scholarship and other incentives schemes 8%4% 10% 22% 56% Excellent = Very good = Good Average = Poor	56% parents are fully satisfied and 22% found it very good. We are regularly trying to improve distribution system of scholarship and other incentive schemes.

Sadhna Shrivastava IQAC Co-Ordinator S.L.P. Govt. P.G. College

Morar, Gwalior

		Teacher's bhaviour	Most of the parent are satisfi
4	Teachers' behaviour	6% ^{3%} 0% 26% 65%	with teachers' behavio towards students and paren College continuously tak measures to listen and trying resolve students' and parent problems.
		Excelent Very good Good	
		Average Poor	
5	Infrastructure facilities	Infrastructure facilities 2%1% 14% 48% 35%	Only 48% parents are full satisfied with infrastructure at 35% found it sufficien Infrastructure development wo is going on with financi support of RUSA, MPHEQ and State Govt. funding. Institu
		Excelent Very good Good	will have adequate infrastructu
		Average Poor	within few months.
6	Image of educational environment of the institute in the society	Image of educational environment of the institute in the society 2%1% 14% 48% 35%	Only 48% parents are ful satisfied with the image institute and 35% found it ve good. Institute is continuous working on providing goo infrastructure and other faciliti to improve image of the colle
		Excelent Very good Good	in the society.
7	Efforts taken by institute for overall grooming and personality development of students	 Average Poor Efforts taken by institute for overall grooming and personality development of students ^{3%} 0% ^{3%} 0% ^{57%} Excelent Very good Good Average Poor 	Most of the parents are satisfi with the efforts taken by t college. College has extend personality development a extracurricular activiti including Sports, NSS, NCC e to improve overall development of students.

Dr Sadhna Shrivastava IQAC Co-Ordinator S L.P. Govt. P G. College Morar, Gwalior

8	Students mentoring and counselling	Student mentoring and counselling	Most of the parents satisfied with mentoring and counselling process of the college. Teachers of the college have been taken a short term training of mentorship.
		Excelent Very good Good	
9	Grievances redressal system of the institute	Grievances redressal system of the institute 5% 2% 13% 24% 56%	56% parents are full satisfied with grievance redressal system of the college and 24% found it very good. College has a grievance redressal cell which is
		Excelent Very good Good	continuously monitoring grievances of the students.

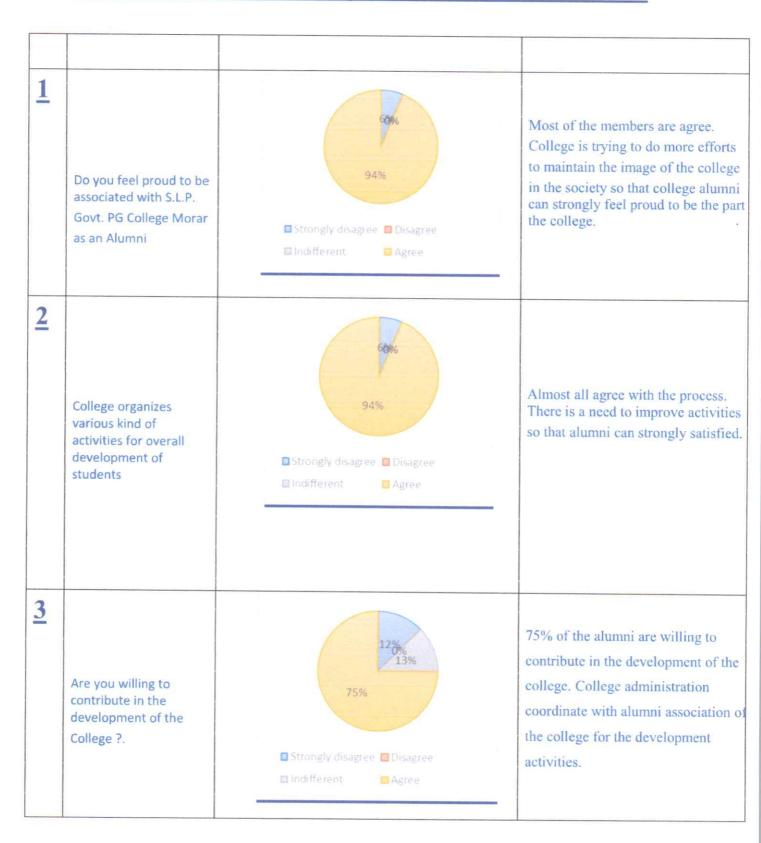
2

Dr. Sadhna Shrivastava IQAC Co-Ordinator S.L.P. Govt. P.G. College Morar. Gwalior

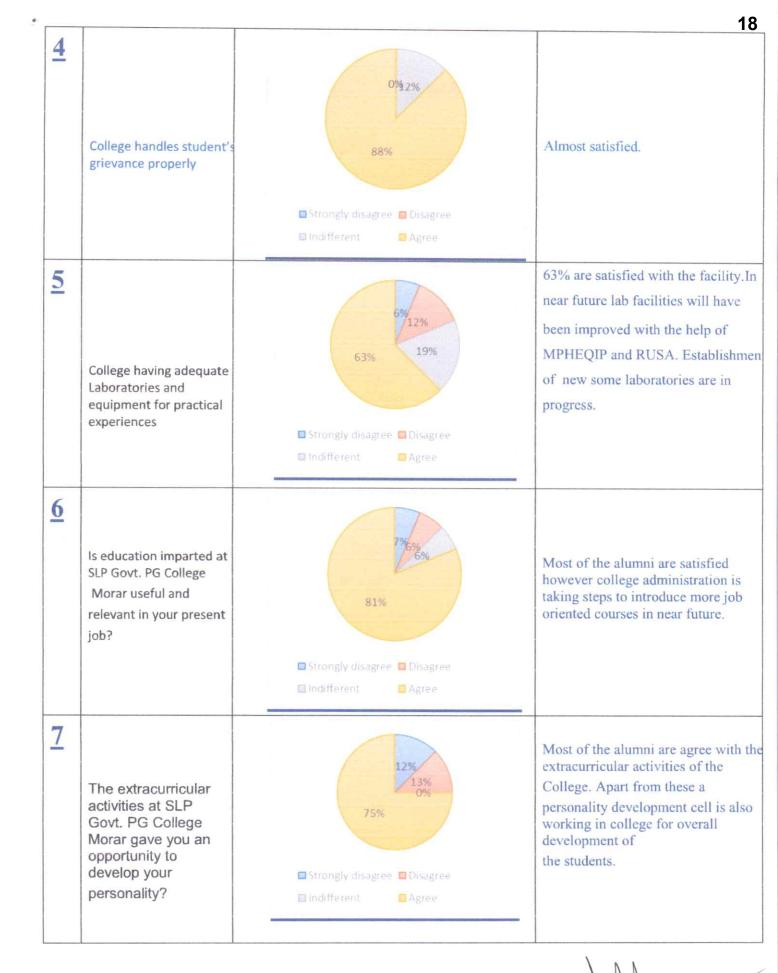


-

ShyamlalPandviyaGovt.P.G.College,Morar,Gwalior Analysis and action taken resport of Alumni feedback 2022-23



Dr. Sadhna Shrivastava IQAC Co-Ordinator S.L.P. Govt. P.G. College Morar, Gwalior





Dr. Sadhna Shrivastava IQAC Co-Ordinator S.L.P. Govt. P.G. College Morar, Gwalior

S. L. P. Govt. P. G. College, Morar, Gwalior (M.P.)

STUDENTS' FEEDBACK AND ACTION TAKEN REPORT

The following gives a detailed report of the issue as received by the students and the action taken for those issues by the institution during 2021-22.

Based on the feedback and the action taken are illustrated in the following table:

section: A

Sr.	Indicators	Action Taken
1.	Ability to bring conceptual clarity and promotion of thinking	Most of the student gives
	ability by teacher	positive response. Some of
		students stated that conceptual
		clarity is average. Direction
		given to teachers for necessary
		improvement.
2.	Motivation provided	Most of the student satisfied by
		the motivation given by
		teachers.
3.	Teachers communication skill	Student complained about
		communication skill as taught
		in Hindi. Teacher are directed
		to be bilingual in the class
4.	Teachers regularity & punctuality	All the teachers regular an
		punctual.
5.	Teachers subject knowledge	Up to the mark in student
		opinion
6.	Completion & coverage of course	All the faculty member
		complete their course in due
		time by regular and extra
		classes
7.	Complements theory with practical example	Completed
8.	interaction and guidance outside class	Average response is obtained
9.	Teachers computer/IT skill (It applicable)	About 50% teacher computer
		knowledge
10	Teachers overall performance	Good
Sect	ion: B	

Section: B

Sr.	Indicators	Action Taken
1.	Adequate number of CCE& project given	All students give good response
2.	Suitable to improve communication skill	70 teachers help the students
		to improve their
		communication skill.
3.	Syllabus is adequate in your opinion	Students are satisfied in the
		class

Section: C

All the teachers are sincere, punctual and having good teaching ability.

Marin

प्राचार्य शासकीय एस.एल.पी. स्नातकोलर महाविद्यालय म्तुरार, (ग्वालियर)

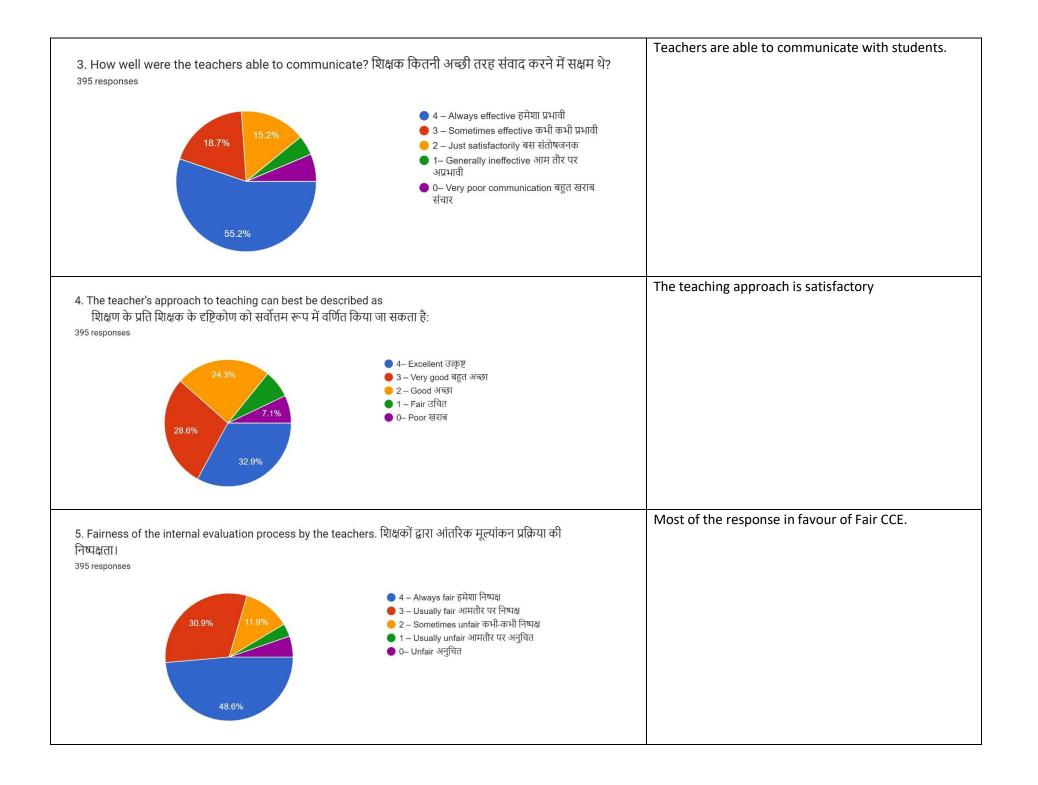
S. L. P. Govt. P. G. College, Morar, Gwalior (M.P.)

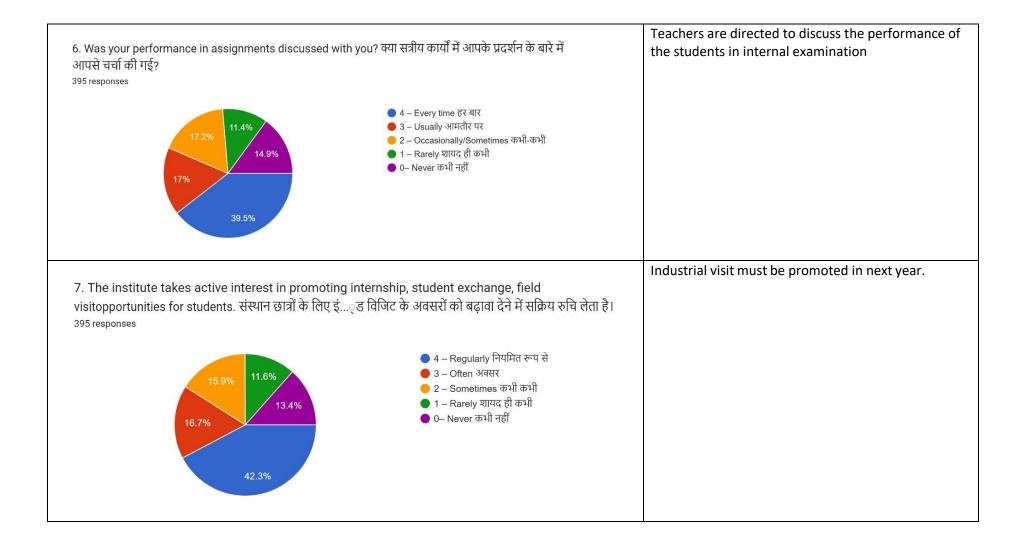
STUDENTS' FEEDBACK AND ACTION TAKEN REPORT

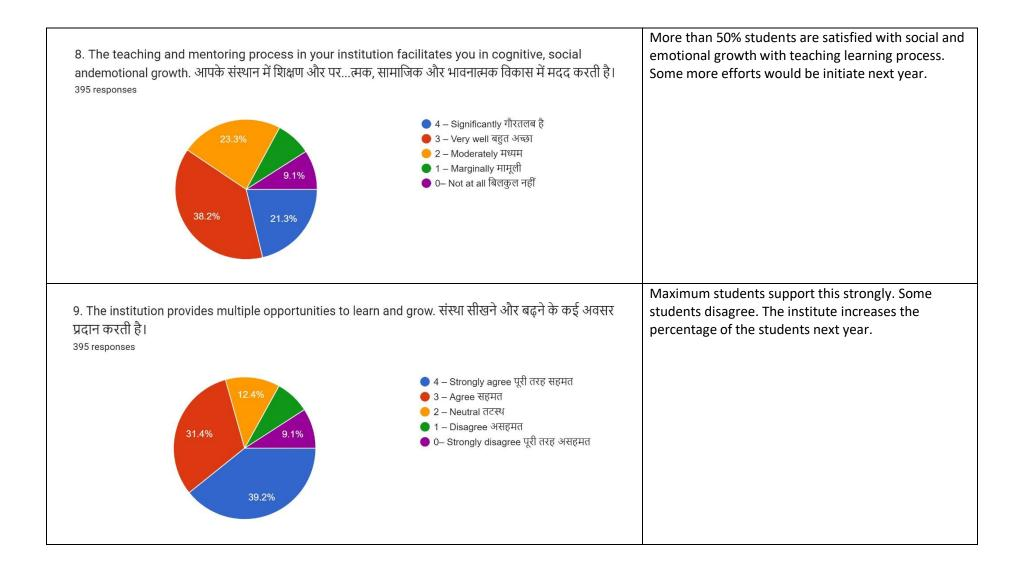
The following gives a detailed report of the issue as received by the students and the action taken for those issues by the institution during 2020-21.

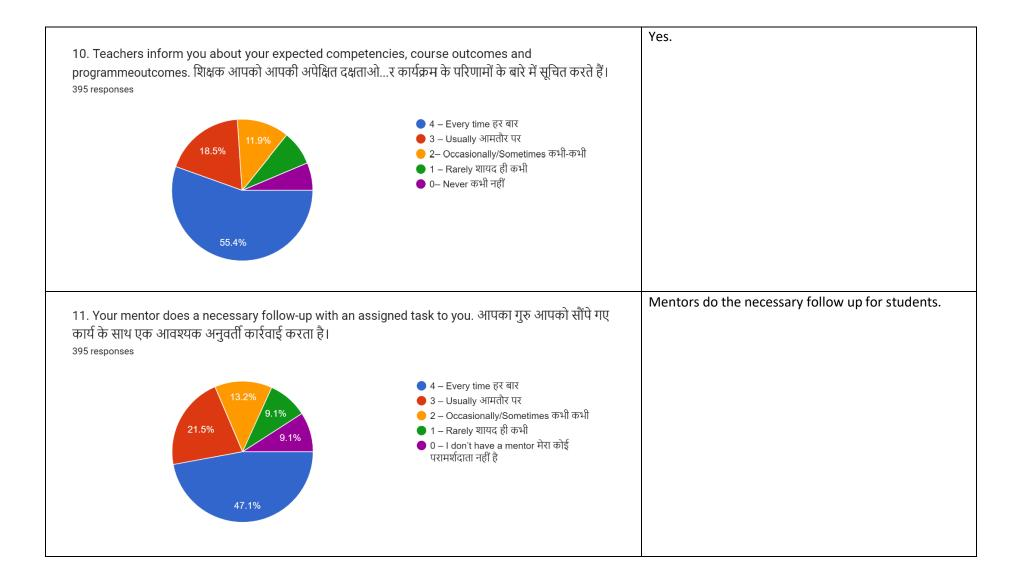
Based on the feedback and the action taken are illustrated in the following table:

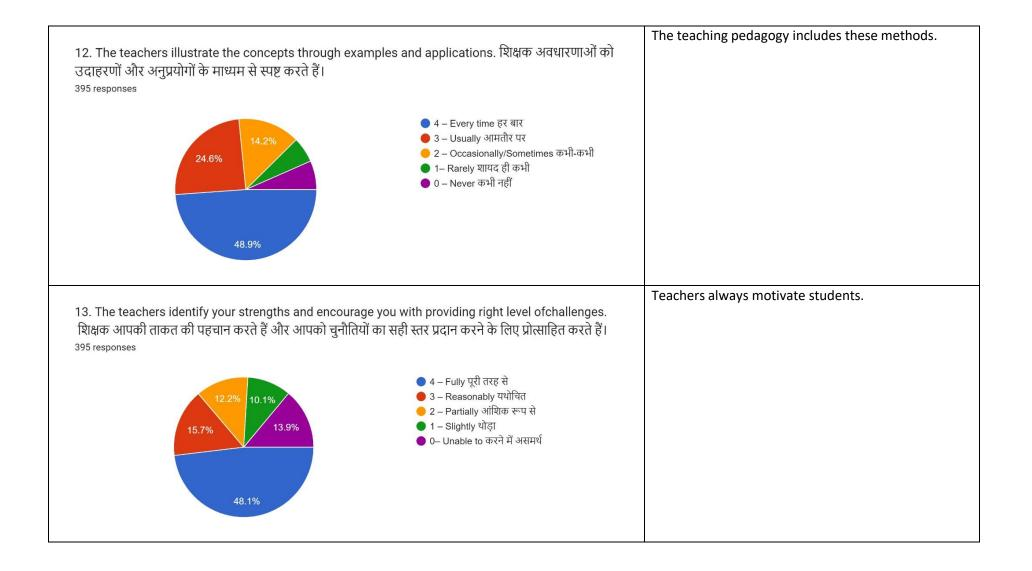
Indicators and Response	Action-Taken
1. How much of the syllabus was covered in the class? कक्षा में कितना पाठ्यक्रम शामिल था? ^{395 responses} • 4 – 85 to 100% • 3 – 70 to 84% • 2 – 55 to 69% • 1 – 30 to 54% • 0 –Below 30%	Maximum syllabus is covered in the class and instruction given to teachers to make 100%.
32.7% 30.4% 2. How well did the teachers prepare for the classes? शिक्षकों ने कक्षाओं के लिए कितनी अच्छी तैयारी की? 395 responses 4 – Thoroughly पूरी तरह से	Maximum response gives thoroughly and satisfactory preparation of syllabus, only few student give poor response for teachers preparation, head of the department give direction to teachers for their maximum efforts in the class room.
39.2% 3 - Satisfactorily संतोषजनक 2 - Poorly खराब 1 - Indifferently उदासीनता से 0 - Won't teach at all बिल्कुल नहीं पढ़ाते	

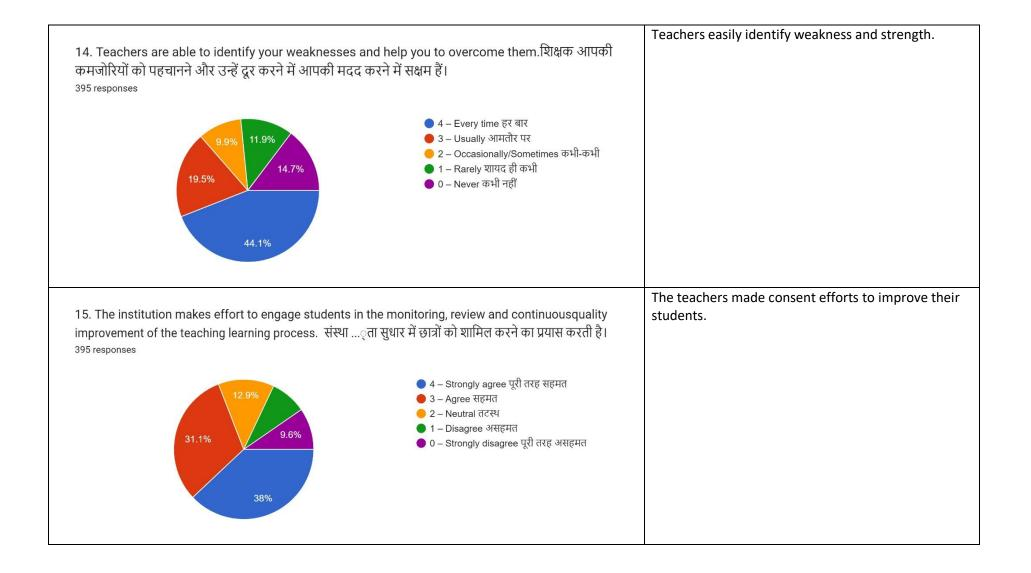


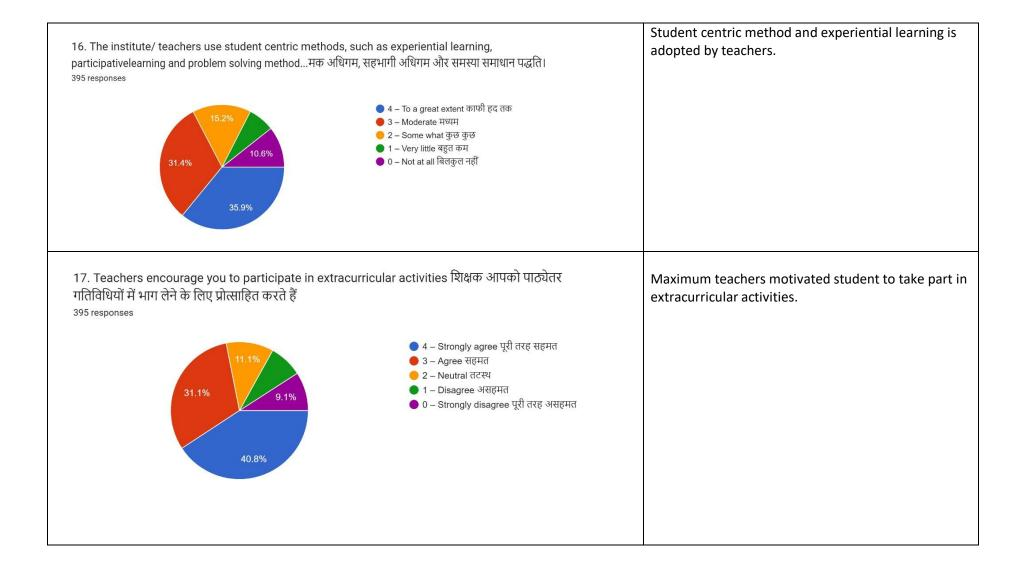


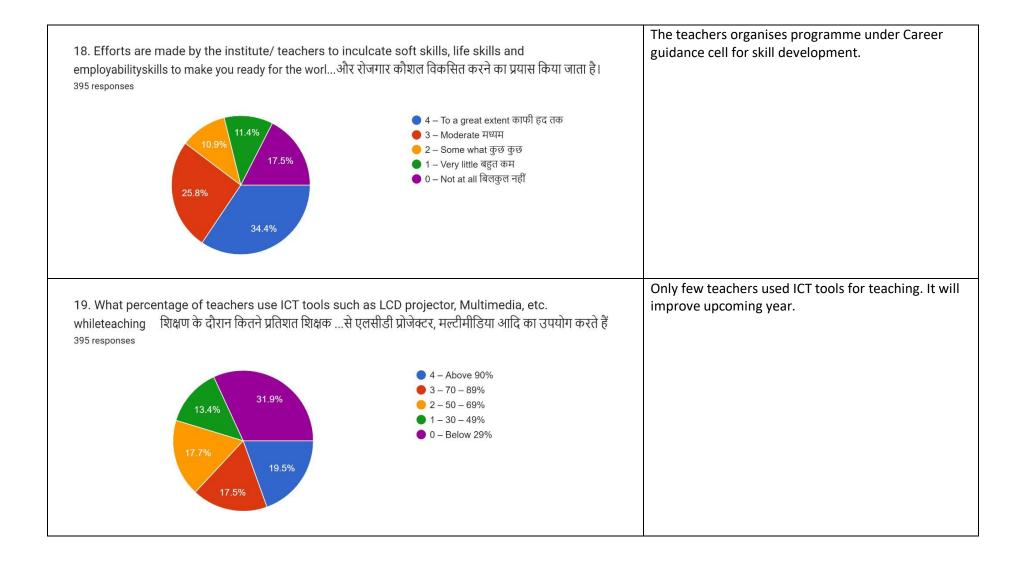












20. The overall quality of teaching-learning process in your institute is very good. आपके संस्थान में शिक्षण-अधिगम प्रक्रिया की समग्र गुणवत्ता बहुत अच्छी है। ^{395 responses}	More than 60% students agreed for quality education
13.2% 11.1% 11.1% 3. – Agree सहमत 32.4% 3. – Disagree असहमत 34.4% 0. – Strongly disagree पूरी तरह असहमत	
Give three observation / suggestions to improve the overall teaching – learning experience in your institution. अपनेसंख्यानमें समग्रा िक्कि क्षण -आधगमअनुभवमें सुधारके बिक्कि पतीनअव िोकन /सुझावदें।	The suggestion given by student would be incooperated for quality education development.

Martin

Signature of IQAC Coordinator

000 भारकीय एस.एल.पी. स्नातकोल्तर महाविद्यालय मुरार, (ग्वालियर)

Signature of Principal

S. L. P. Govt. P. G. College, Morar, Gwalior (M.P.) STUDENTS' FEEDBACK AND ACTION TAKEN REPORT

The following gives a detailed report of the issue as received by the students and the action taken for those issues by the institution during 2019-20.

Based on the feedback and the action taken are illustrated in the following table:

Sr.	Indicators	Action Taken
1	Ability to bring conceptual clarity and promotion of thinking ability by teachers.	Most of the students are satisfied with the indicator. Some students think clarity is average. Teachers are instructed for necessary action.
2	Motivation provided	Most of the students are satisfied by the motivation given by teachers.
3	Teacher's communication skill	Most of the students are satisfied by the teacher's communication skill.
4	Teacher's regularity & punctuality	All the teachers are regular and punctual.
5	Teachers subject knowledge	Approximately all students satisfied with subject knowledge
6	Completion & coverage of course	All the faculty members completed course allotted t them in due time.
7	Complements theory with practical example	adequate
8	interaction and guidance outside class	Response is positive however teachers are motivated to interact students outside the class.
9	Teacher's computer/IT skill (It applicable)	Teachers are average in IT skills and are instructed to improve the skills.
10	Teacher's overall performance	Good
	on: B	
Sr.	Indicators	Action Taken
1	Adequate number of CCE& project given	Most of the students are satisfied no action needed.
2	Suitable to improve communication skill	Teachers help the students to improve their communication skill.
3	Syllabus is adequate in your opinion	Most of the students responded positively no action needed.

Section: C

All the teachers are sincere, punctual and having good teaching ability.

Sadhna Shrivastava College PG S.L.P. Govt Morar, Gwallor

S. L. P. Govt. P. G. College, Morar, Gwalior (M.P.) STUDENTS' FEEDBACK AND ACTION TAKEN REPORT

The following gives a detailed report of the issue as received by the students and the action taken for those issues by the institution during 2018-19.

Based on the feedback and the action taken are illustrated in the following table: Section A

Sr.	Indicators	Action Taken	
1	Ability to bring conceptual clarity and promotion of thinking ability by teachers.	Most of the students are satisfied with the indicator. Some students seek more conceptual clarity. Teachers are directed to use more tools to enhance clarity	
2	Motivation provided	Most of the students are satisfied by the motivation given by teachers.	
3	Teacher's communication skill	Most of the students are satisfied by the teacher's communication skill some students feel difficulty due to medium. Teachers are instructed to deliver lectures bilingually.	
4	Teacher's regularity & punctuality	All the teachers are regular	
5	Teachers subject knowledge	and punctual. Approximately all students satisfied with subject	
6	Completion & coverage of course	knowledge All the faculty members completed course allotted to them in due time.	
7	Complements theory with practical example	adequate	
8	interaction and guidance outside class	Response is positive however teachers are motivated to interact students outside the class.	
9	Teacher's computer/IT skill (It applicable)	Teachers are average in IT skills and are instructed to improve the skills.	
10	Teacher's overall performance	Good	
	on: B		
Sr. 1	Indicators Adequate number of CCE& project given	Action Taken Most of the students are satisfied no action	
2	Suitable to improve communication skill	needed. Teachers help the students to improve their communication	
3	Syllabus is adequate in your opinion	skill. Most of the students responded positively.	

Section: C

All the teachers are sincere, punctual and having good teaching ability.



Dr. Sadhna Shrivastava IQAC Co-Ordinator S.L.P. Govt. P.G. College Morar, Gwalior